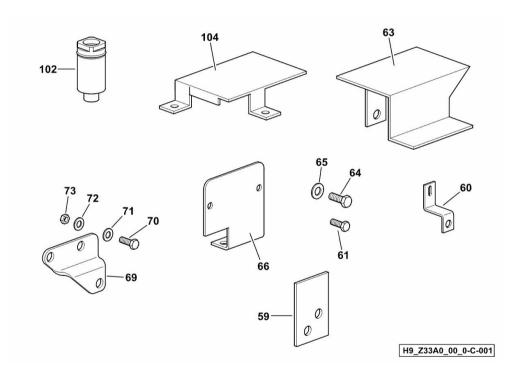


Section: B0 - ENGINE Ref: B0.00.3 (1)

DEUTZ ENGINE 259 kW / 366 HP

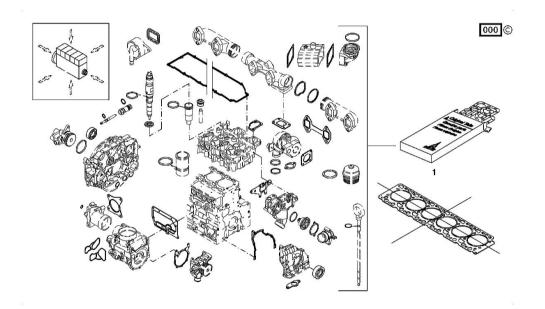
Fig.	P/n	QTY	Name
Notes: [5695 HTS	COM 3 ->13900]		
1	25007610	1	engine TCD 2013 L06-4V ON ORDERING PLEASE ENGINE NO. REQUIRED



Section: B0 - ENGINE ACCESSORIES

Ref: B0.00.7 (1)

Fig.	P/n	QTY	Name	
Notes:				
[5695 HTS	S COM 3 ->13900]			
59	16061552	4	plate	
60	16062441	1	square	
61	01112264	1	screw m 6 x 20, d933	
63	16062706	1	guard	
64	01112299	1	screw m 8 x 12, d933	
65	01102799	1	washer 8, d128	
66	16062978	1	guard	
69	0.017.5544.0	1	bracket	
70	2.0114.207.2	2	screw m 8 p.1.25 x 20	
71	2.1474.009.2	1	spring washer 8	
72	2.1310.004.2	2	flat washer 8.4x17	
73	2.1120.005.2	1	nut m 8 p.1.25	
102	16064238	1	vent	
104	16064187	1	small guard	



Section: B0 - ENGINE

Ref: B0.01.0

SERIE GUARNIZIONI

Fig.	P/n	QTY	Name

Notes:

[5695 HTS COM 3 ->13900]

Engine serial number:

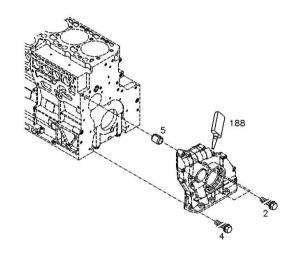
 $\frac{10601272\ 10601274\ 10615138\ 10615143\ 10615153\ 10620417\ 10620419\ 10620420\ 10620421\ 10620425\ 10620431\ 10630614}{10630614}$

02937644 1 gasket set

THE KIT DOES NOT CONTAIN ALL THE GASKETS:

SEE SM 0199-99-9449





0511 0019

5695 HTS COM 3 ->13900

Section: B0 - ENGINE

Ref: B0.01.1

FASTENINGS

Fig.	P/n	QTY	Name

Notes:

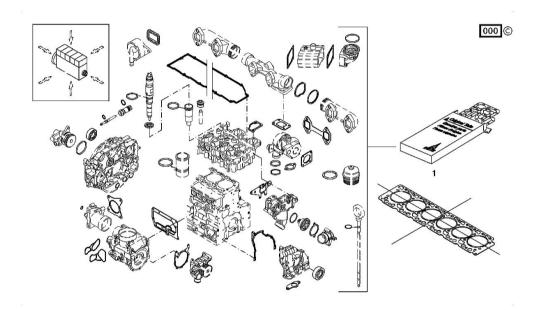
000 ©

[5695 HTS COM 3 ->13900]

Engine serial number:

10601272 10601274 10615138 10615143 10615153 10620417 10620419 10620420 10620421 10620425 10620431 10630614 10763588 10764861 10764862 10764864 10768671 10768672 10768673 10768674 10768677 10768679 10768680 10772357 10772360 10772362 10772363 10772365 10772366 10772367 10772368 10772369

2	01180114	3	screw
			EN 1662 -F-M8X70-10.9-GESCHW
4	01143362	8	screw
			EN 1662 -F-M8X35-10.9-A4C
5	01181406	1	bushing
			H 2341 -B11X8-FE/ZN12C*
6	04294952	1	gasket
188	01016122	1	gasket
			H 0699 -DEUTZDW67-250ML



Section: B0 - ENGINE

Ref: B0.01.6

SERIE GUARNIZIONI

Fig.	P/n	QTY	Name

Notes:

[5695 HTS COM 3 ->13900]

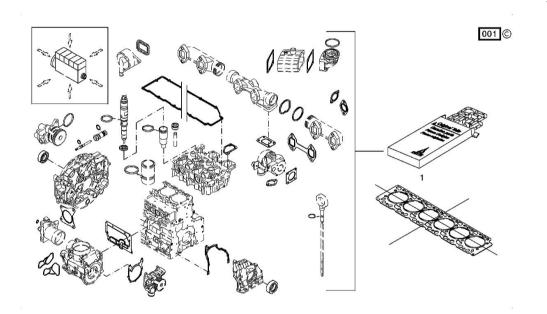
Engine serial number:

10601272 10601274 10615138 10615143 10615153

02937481 1 gasket set

THE KIT DOES NOT CONTAIN ALL THE GASKETS:

SEE SM 0199-99-9449



Section: B0 - ENGINE

Ref: B0.01.8

SERIE GUARNIZIONI

Fig.	P/n	QTY	Name

Notes:

[5695 HTS COM 3 ->13900]

Engine serial number:

10763588 10764861 10764862 10764864 10768671 10768672 10768673 10768674 10768677 10768679 10768680 10772357 10772360 10772362 10772363 10772365 10772366 10772367 10772368 10772369

02931818 1

gasket set

THE KIT DOES NOT CONTAIN ALL THE GASKETS: SEE SM 0199-99-9449

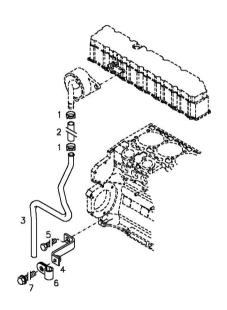
Section: B0 - ENGINE

Ref: B0.01.9

BLEEDING TUBE

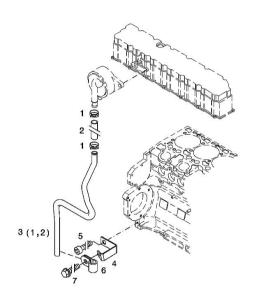
Fig.	P/n	QTY	Name
Notes: [5695 HT]	S COM 3 ->13900]		
1	01178750	2	clamp DIN 3021 -A-29X15
2	01178053	1	rubber tube H 3407 -22X29X65
3	04903157	1	tube
4	04903847	1	support
5	01127056	1	screw DIN 933 -M12X20-10.9-A4C
6	01176230	1	fascia H 3223 -C22X15-ST/MVQ-1-70
7	01181439	1	screw EN 1662 -F-M6X16-10.9-ZNAL-A





000 ©





Section: B0 - ENGINE **BLEEDING TUBE**

Ref: B0.01.11

Fig.	P/n	QTY	Name

Notes:

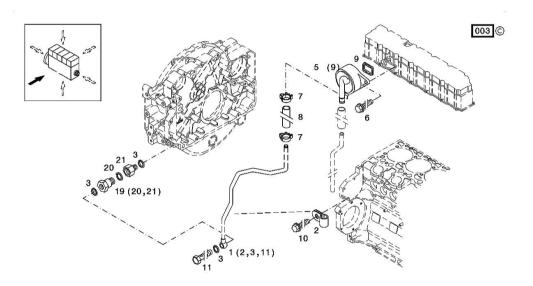
[5695 HTS COM 3 ->13900]

Engine serial number:

10601272 10601274 10615138 10615143 10615153 10620417 10620419 10620420 10620421 10620425 10620431 $10630614\ 10763588\ 10764861\ 10764862\ 10764864\ 10768671\ 10768672\ 10768673\ 10768674\ 10768677\ 10768679$ $10768680\ 10772357\ 10772360\ 10772362\ 10772363\ 10772365\ 10772366\ 10772367\ 10772368\ 10772369$

1	01178750	2	clamp
			DIN 3021 -A-29X15
2	01183057	1	rubber sleeve
			H 3407 -F22X30X65EAM*
3	04905322	1	tube
			WITH POS 1,2
4	04906422	1	bracket
5	01110746	1	screw m 12 x 20
			ISO 4762 -M12X20-8.8-A4C
6	01176230	1	fascia
			H 3223 -C22X15-ST/MVQ-1-70
7	01181439	1	screw
			EN 1662 -F-M6X16-10.9-ZNAL-A





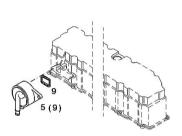
Section: B0 - ENGINE

Ref: B0.01.14

CRANKCASE BREATHER

Fig.	P/n	QTY	Name
Notes:			
[5695 HTS	S COM 3 ->13900]		
1	04905228	1	tube
2	0115550	2	WITH POS (2,3,11)
2	01175559	3	fascia H 3223 -C8X15-ST/MVQ-1-70
3	01118673	3	oil seal
_	0.4005110	•	DIN 7603 -A12X15,5-CU
5	04905110	1	breather WITH POS 9
6	01181432	2	screw m8x30
			EN 1662 -F-M8X30-10.9-ZNAL-A
7	01180071	2	fascia
0	01154502		H 3461 -F-14,0/8
8	01174783	1	rubber tube H 3430 -A8X14X70
9	04298547	1	rubber plug
10	01181442	1	screw m6x12
			EN 1662 -F-M6X12-10.9-ZNAL-A
11	01119241	1	pipe union m 12 p.1.5
			DIN 7643 -8
19	04905469	1	pipe fitting
20	01118737	1	WITH POS (20,21) oil seal 22 x 27
20	01116/3/	1	Oli Sea 22 x 27 DIN 7603 -A22X27-CU
21	04904834	1	adapter





Section: B0 - ENGINE

Ref: B0.01.15

CRANKCASE BREATHER

Fig.	P/n	QTY	Name

Notes:

000 ©

[5695 HTS COM 3 ->13900]

Engine serial number:

10601272 10601274 10615138 10615143 10615153 10620417 10620419 10620420 10620421 10620425 10620431 10630614 10763588 10764861 10764862 10764864 10768671 10768672 10768673 10768674 10768677 10768679 10768680 10772357 10772360 10772362 10772363 10772365 10772366 10772367 10772368 10772369

5 04905110 1 breather

WITH POS.... 9

9 04298547 1 rubber plug



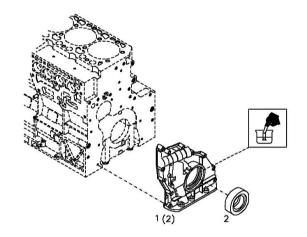
Section: B0 - ENGINE

Ref: B0.01.18

FRONT COVER

Fig.	P/n	QTY	Name
Notes: [5695 HTS COM 3 ->13900]			
1	04904956	1	flange WITH POS (2)
2	04253373	1	oil seal





000 ©

Thank you so much for reading.

Please click the "Buy Now!"

button below to download the complete manual.



After you pay.

You can download the most perfect and complete manual in the world immediately.

Our support email: ebooklibonline@outlook.com