

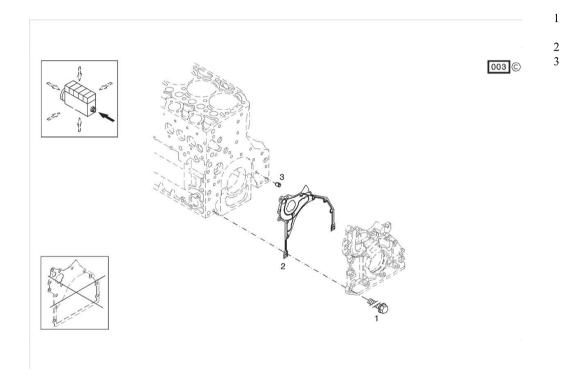
Section: B0 - ENGINE

**ENGINE** 

Ref: B0.00.5 (1)

Fig.	P/n	QTY	Name
Notes: - EXPORT U.S	S.A. [XM 110 HI-LEVEL]		
1	25006914	1	engine ON ORDERING PLEASE

ENGINE NO. REQUIRED



Section: B0 - ENGINE

Ref: B0.01.0

**FASTENINGS** 

Fig.	P/n	QTY	Name

Notes:

[XM 110 HI-LEVEL]

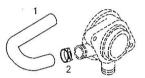
01183645	12	screw EN 1662 -F-M8X35-10.9-ZNAL-A
04504325	1	gasket
01181406	1	bushing
		H 2341 -B11X8-FE/ZN12C*

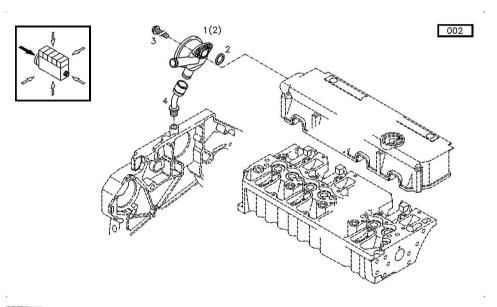
Section: B0 - ENGINE

Ref: B0.01.3

BLEEDING TUBE			Kel. B0.01.3	
Fig.	P/n	QTY	Name	
Notes: [XM 110	HI-LEVEL]			
1	04198572	1	tube	
2	01178750	3	clamp DIN 3021 -A-29X15	

001





0507 1876

### XM 110 HI-LEVEL

Section: B0 - ENGINE Ref: B0.01.4

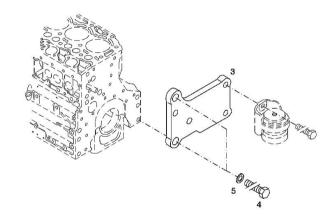
# CRANKCASE BREATHER

Fig. P	P/n	QTY	Name

#### Notes:

[XM 110 HI-LEVEL]

1	04203321	1	valve
			WITH POS (2)
2	04206233	1	gasket
3	01148431	2	screw
			- FROM THE MONTH OF ASSEMBLY SEE POS. (B) -
			UP TO THE MONTH OF ASSEMBLY ( A ) FROM THE
			MONTH OF ASSEMBLY $A = 09.1995 B = POS.950$
			ISO 4762 -M6X20-8.8-ZNAL-A
4	04207290	1	piping
5	01124654	2	washer 6,4 d433
			ISO 7092 -6-140HV-A4C*
950	01181965	2	screw
			- UP TO MONTH OF ASSEMBLY (A) - FROM MONTH
			OF ASSEMBLY SEE POS. (B) $A = 08.1995 B = POS. 3$
			EN 1662 -F-M6X20-10.9-ZNAL-A



Section: B0 - ENGINE

Ref: B0.01.6

# **ACCESSORIES**

Fig.	P/n	QTY	Name

#### Notes:

[XM 110 HI-LEVEL]

3	04288659	1	support
4	01148261	2	screw
			ISO 4017 -M16X40-10.9-ZNAL-A
5	01181400	2	washer
			H 2308 -18X25X1,5-A4C



# Section: B0 - ENGINE

Ref: B0.01.7

OIL FILLER NECK

Fig.	P/n	QTY	Name

XM 110 HI-LEVEL

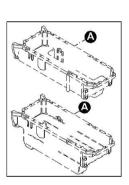
Notes:

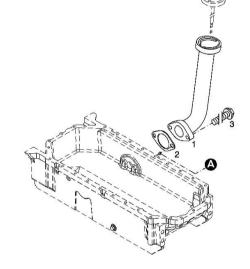
[XM 110 HI-LEVEL]

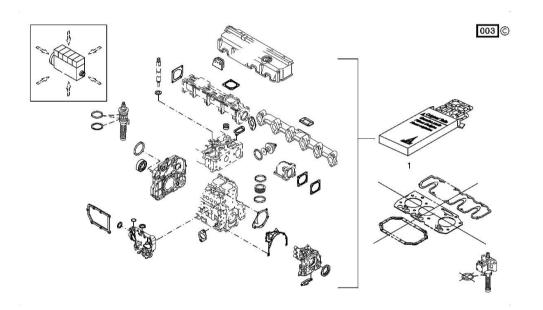
1	04207099	1	tube
2	01178421	1	gasket
3	01181433	2	screw
			30 Nm











Section: B0 - ENGINE

Ref: B0.01.8

SERIE GUARNIZIONI

Fig. P/n QTY Name				
	Fig.	I/II	QTY	Name

Notes:

[XM 110 HI-LEVEL]

#### Engine serial number:

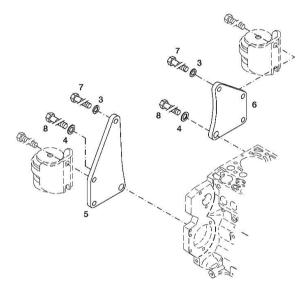
10116591 10191692 10223750 10268967 10285241 10285282 10286560 10299253 10300442 10570548

02937586 1 gasket set

THE KIT DOES NOT CONTAIN ALL THE GASKETS:

SEE SM 0199-99-9449





Section: B0 - ENGINE

Ref: B0.01.9

# **ACCESSORIES**

Fig.	P/n	QTY	Name

#### Notes:

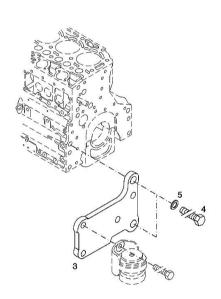
003 ©

[XM 110 HI-LEVEL]

3	01182016	2	disc H 2308 -13X24X3-ZNAL-A
4	01181400	2	washer
			H 2308 -18X25X1,5-A4C
5	04206926	1	plate dx/rh/re
6	04206927	1	plate sx/lh/li
7	01148137	2	screw
			- UP TO MONTH OF ASSEMBLY (A) - FROM MONTH OF ASSEMBLY SEE POS. (B) A = 06.2009 B = POS. 950
			DIN 931 -M12X75-10.9-ZNAL-A
8	01148037	2	screw
			UP TO MONTH OF ASSEMBLY (A) - FROM MONTH
			OF ASSEMBLY SEE POS. ( B ) A = 06.2009 B = POS. 951
			ISO 4014 -M16X75-10.9-OELGESCHW
950	01149017	2	screw
			- FROM MONTH OF ASSEMBLY SEE POS. (B) - UP
			TO MONTH OF ASSEMBLY (A) FROM MONTH OF
			ASSEMBLY A = $07.2009 B = 7$
			DIN 34800 -BM12X75-10.9-ZNAL-A
951	01180235	2	screw
			- FROM MONTH OF ASSEMBLY SEE POS. (B) - UP
			TO MONTH OF ASSEMBLY (A) FROM MONTH OF
			ASSEMBLY $A = 07.2009 B = Pos.8$
			H 2032 -HBM16X75-10.9-GESCHW







Section: B0 - ENGINE

Ref: B0.01.10

# **ACCESSORIES**

Fig.	P/n	QTY	Name

#### Notes:

[XM 110 HI-LEVEL]

#### Engine serial number:

10116591 10191692 10223750 10268967 10285241 10285282 10286560 10299253 10300442 10570548

3	04288660	1	support
4	01148261	2	screw
			ISO 4017 -M16X40-10.9-ZNAL-A
5	01181400	2	washer
			H 2308 -18X25X1,5-A4C



Section: B0 - ENGINE

Ref: B0.01.11

FILLER CAP

Fig.	P/n	QTY	Name

XM 110 HI-LEVEL

Notes:

1

[XM 110 HI-LEVEL]

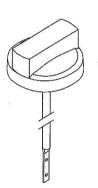
Engine serial number:

10116591 10191692 10223750 10268967 10285241 10285282 10286560 10299253 10300442 10570548

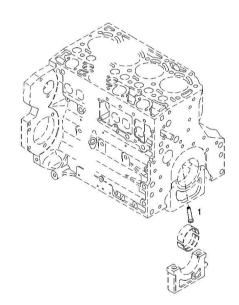
01180286 1 plug

H 2875 -B2-OL40-166X4-130X12

000







Section: B0 - ENGINE

PISTON COOL.NOZZLE

Ref: B0.01.12

Fig.	P/n	QTY	Name

Notes:

[XM 110 HI-LEVEL]

**Engine serial number:** 10116591 10191692 10223750 10268967 10285241 10285282 10286560 10299253 10300442 10570548

04207521 sprayers



1/1

Section: B0 - ENGINE

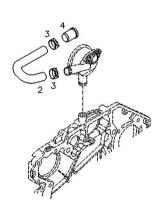
Ref: B0.01.17

**BLEEDING TUBE** 

Fig.	P/n	QTY	Name
<b>Notes:</b> [XM 110]	HI-LEVEL]		
<b>Engine se</b> 10116591	rial number:		
2	04198572	1	tube
3	01178750	2	clamp DIN 3021 -A-29X15
4	01167329	1	bottom H 2873 -A24,6X21,5X25-PEWEICH





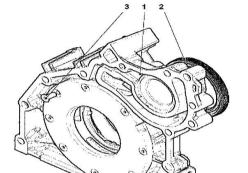


Section: B0 - ENGINE

**FLANGE** 

Ref: B0.01.18

Fig.	P/n	QTY	Name
Notes: [XM 110 H	II-LEVEL]		
1	04502445	1	oil pump WITH POS (2,3)
2	04502202	1	special oil seal
3	01133718	8	screw 8.5 Nm
			DIN 7991 -M6X16-8.8-A4C



Section: B0 - ENGINE

**FLANGE** 

Ref: B0.01.20

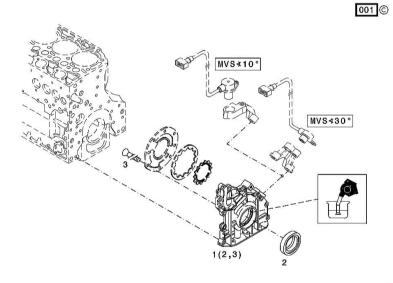
Fig.	P/n	QTY	Name

Notes:

[XM 110 HI-LEVEL]

1	04258382	1	oil pump kpl. WITH POS (2,3)
2	04253372	1	oil seal
3	01133718	1	screw
			DIN 7991 -M6X16-8.8-A4C





Section: B0 - ENGINE

Ref: B0.01.21

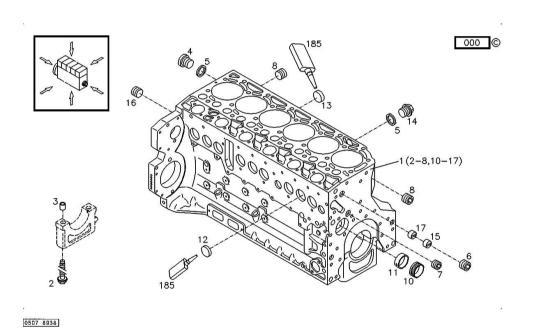
CRANKCASE

Fig. P/n QTY Name			
	Fig.	QTY	Name

#### Notes:

[XM 110 HI-LEVEL]

1	04289953	1	crankcase
			WITH POS (2-8.10-17)
2	04254240	14	screw
3	04160764	14	bushing
4	01110423	1	screw
			DIN 908 -M14X1,5-ST-ZNPHRF
5	01118693	3	gasket 14x20
			DIN 7603 -A14X20-CU
6	01180890	1	screw
			H 2812 -906-M30X1,5-ST-A4C-PRE80
7	01180906	1	screw
			H 2812 -906-M22X1,5-ST-A4C-PRE80
8	01182031	2	screw
			H 2812 -906-M14X1,5-ST-A3C-LOCTITE506
10	04251884	6	plug
11	04250086	1	ring
12	01148032	9	cover
			DIN 443 -A45-ZNPHR
13	01179634	6	plug
			H 2860 -A36-ST-FE/ZNPHR
14	01100940	2	screw
			DIN 7604 -AM14X1,5-ST-A4C
15	04202518	1	sleeve
16	04226536	1	bottom
17	04202517	1	sleeve
185	01016125	1	guard
			H 0699 -DEUTZDW72-250ML



Section: B0 - ENGINE

Ref: B0.01.22



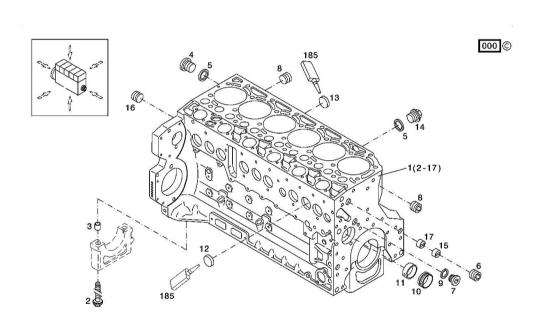
Fig.	P/n	QTY	Name

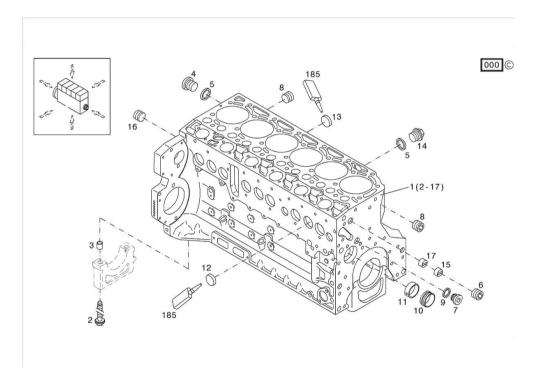
Notes:

[XM 110 HI-LEVEL]

Engine serial number: 10570548

10570510			
1	04296583	1	crankcase
			WITH POS (2-17)
2	04254240	14	screw
3	04160764	14	bushing
4	01110423	1	screw
			DIN 908 -M14X1,5-ST-ZNPHRF
5	01118693	3	gasket 14x20
			DIN 7603 -A14X20-CU
6	01180890	1	screw
			H 2812 -906-M30X1,5-ST-A4C-PRE80
7	04292706	1	plug
8	01182031	2	screw
			H 2812 -906-M14X1,5-ST-A3C-LOCTITE506
9	01101342	1	oil seal
			DIN 7603 -D22X27-CU
10	04251884	6	plug
11	04250086	1	ring
12	01148032	9	cover
			DIN 443 -A45-ZNPHR
13	01148031	6	plug
			DIN 443 -A36-ZNPHR
14	01100940	2	screw
			DIN 7604 -AM14X1,5-ST-A4C
15	04202518	1	sleeve
16	04226536	1	bottom
17	04202517	1	sleeve
185	01016125	1	guard
			H 0699 -DEUTZDW72-250ML





Section: B0 - ENGINE

KURBELGEHAEUSE

Ref: B0.01.23

Fig.	P/n	QTY	Name
Notes:			
[XM 1101	HI-LEVEL]		
185	01319910	1	guard
1	04506847	1	crankcase
			MIT POS
			(2-17)
2	04254240	14	screw
_			50 Nm , 90° , 90°
3	04160764	14	bushing
4	01110423	1	screw
			35 Nm
-	01110702	2	DIN 908 -M14X1,5-ST-ZNPHRF
5	01118693	3	gasket 14x20
(	01100000	1	DIN 7603 -A14X20-CU
6	01180890	1	screw 95 Nm
			H 2812 -906-M30X1,5-ST-A4C-PRE80
7	04292706	1	plug
/	04292700	1	80 Nm
8	01182031	2	screw
U	01102031	2	35 Nm
			H 2812 -906-M14X1,5-ST-A3C-LOCTITE506
9	01101342	1	oil seal
	******	-	DIN 7603 -D22X27-CU
10	04251884	6	plug
11	04250086	1	ring
12	01148032	9	cover
			DIN 443 -A45-ZNPHR
13	01148031	6	plug
			DIN 443 -A36-ZNPHR
14	01100940	2	screw
			35 Nm
			DIN 7604 -AM14X1,5-ST-A4C
15	04202518	1	sleeve
16	04226536	1	bottom
			30 Nm
17	04202517	1	sleeve

Section: B0 - ENGINE Ref: B0.02.2 (1)

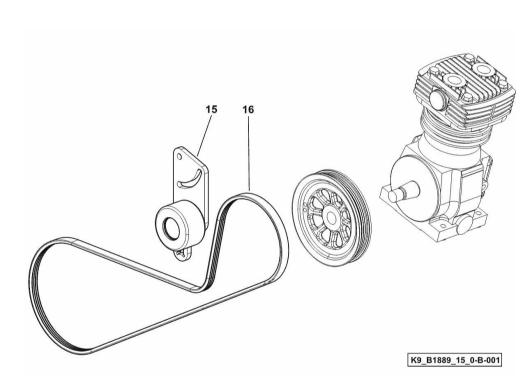
# COMPRESSOR BELT AND BELT TENSIONER

Fig.	P/n	QTY	Name

#### Notes:

- WITH 2 SOCKETS [XM 110 HI-LEVEL]

15	04454643.4	1	tensioner
16	04454180	1	helt PV K 1/1.2v 1/110 mm



Thank you so much for reading. Please click the "Buy Now!" button below to download the complete manual.



After you pay.

You can download the most perfect and complete manual in the world immediately.

Our support email: ebooklibonline@outlook.com