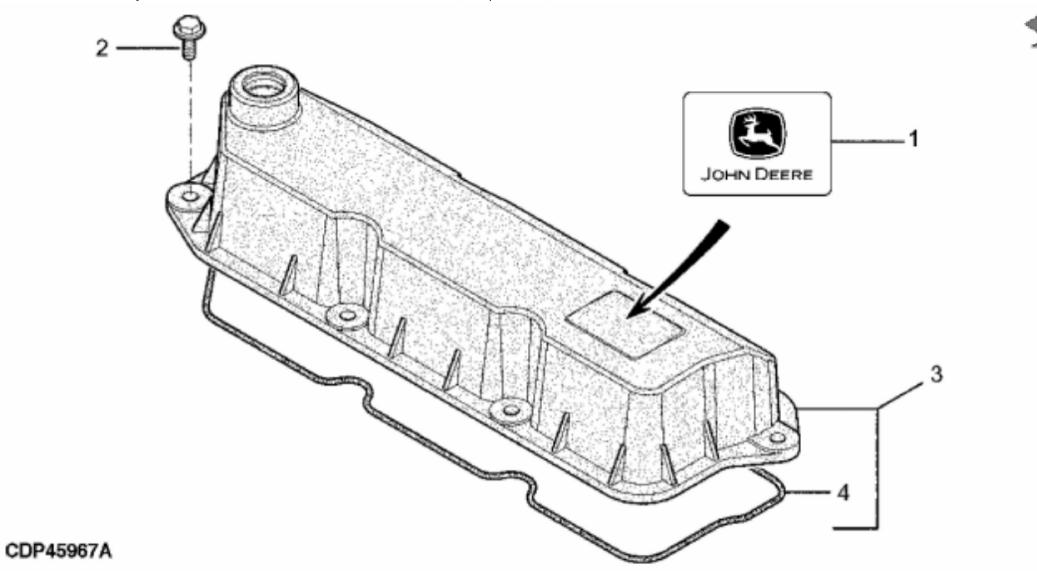
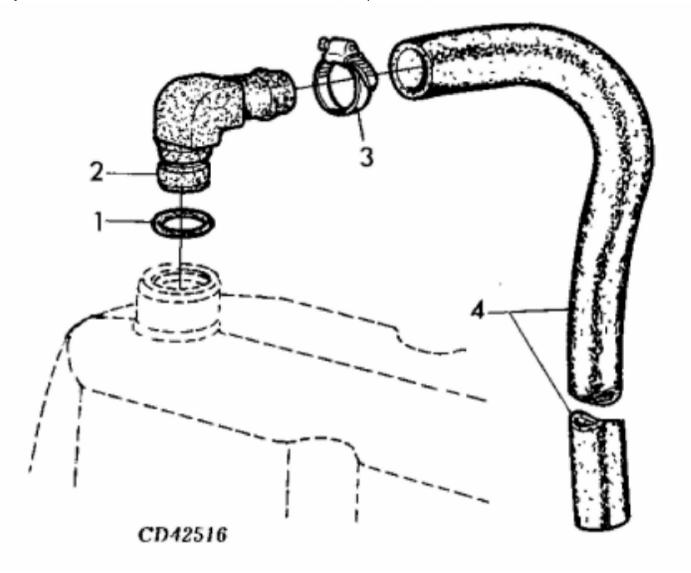
John Deere > Turf And Utility >TRACTOR >5510 - TRACTOR >5310, 5410, 5510 Tractors (Europe Edition) >20 ENGINE 3029DAT50 & 3029TAT50-DD16145 - DD16145 >ST116740 - VALVE COVER



John Deere > Turf And Utility >TRACTOR >5510 - TRACTOR >5310, 5410, 5510 Tractors (Europe Edition) >20 ENGINE 3029DAT50 & 3029TAT50-DD16145 - DD16145 >ST116740 - VALVE COVER

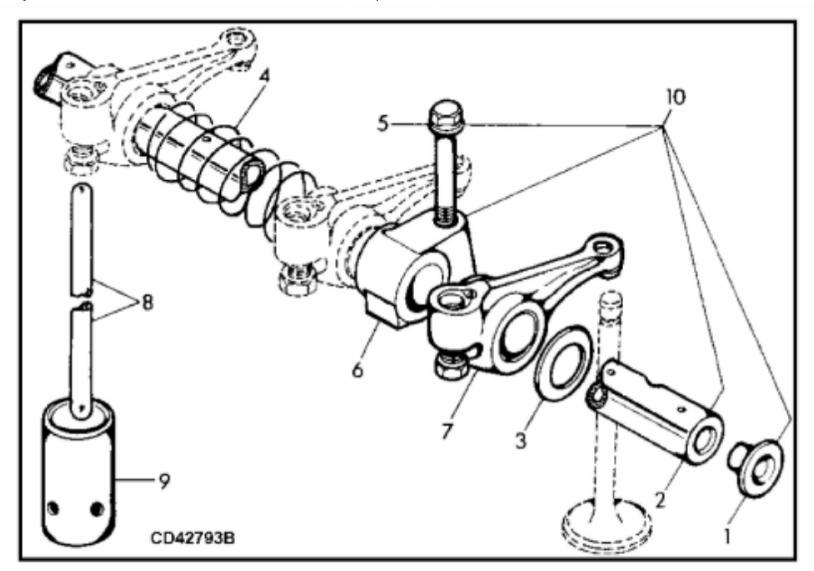
KEY	PART NO.	PART NAME	QTY	REMARKS	
1	R521401	MEDALLION	1	(SUB FOR R130942)	
2	RE32140	SCREW WITH WASHER	6		
3	RE44202	VALVE COVER	1		
4	R106796	GASKET	1	(CUT TO LENGHT) LGTH= 1256MM	

John Deere > Turf And Utility >TRACTOR >5510 - TRACTOR >5310, 5410, 5510 Tractors (Europe Edition) >20 ENGINE 3029DAT50 & 3029TAT50-DD16145 - DD16145 >ST116741 - BREATHER



John Deere > Turf And Utility >TRACTOR >5510 - TRACTOR >5310, 5410, 5510 Tractors (Europe Edition) >20 ENGINE 3029DAT50 & 3029TAT50-DD16145 - DD16145 >ST116741 - BREATHER

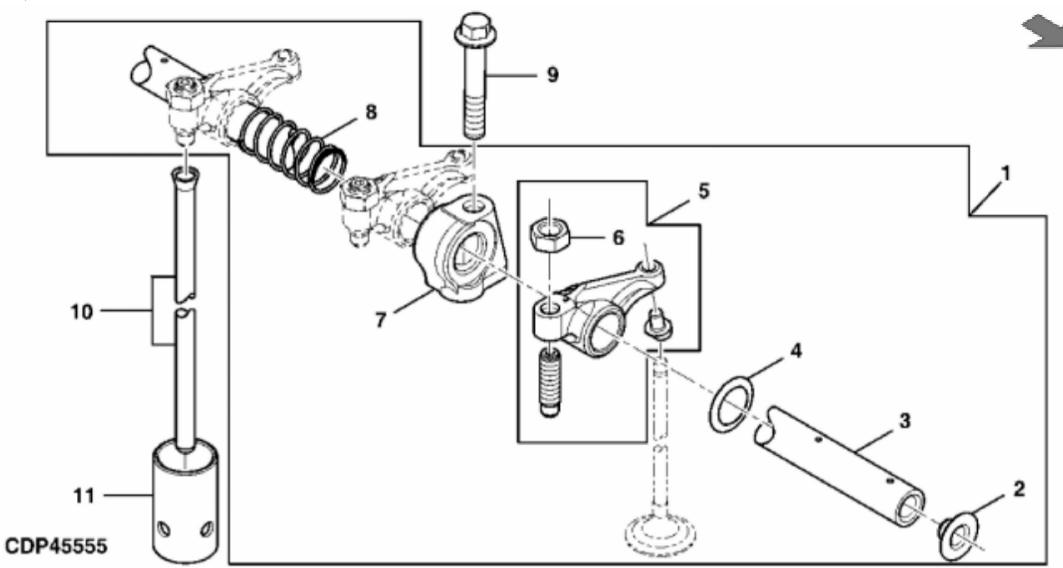
KEY	PART NO.	PART NAME	QTY	REMARKS	
1	R56463	O-RING	1	21.819 X 3.531 mm	
2	R92154	ELBOW FITTING	1		
3	TY22466	CLAMP	1		
4	R122401	TUBE	1	(CUT TO LENGHT) LGTH= 1290MM	



John Deere > Turf And Utility >TRACTOR >5510 - TRACTOR >5310, 5410, 5510 Tractors (Europe Edition) >20 ENGINE 3029DAT50 & 3029TAT50-DD16145 - DD16145 >ST116742 - ROCKER ARM SHAFT

KEY	PART NO.	PART NAME	QTY	REMARKS				
1	R54565	PLUG	2					
2		SHAFT	1	NLA; ORDER RE519735				
2	RE519735	ROCKER ARM SHAFT	1					
3	T20316	WASHER	2	20.650 X 29.460 X 0.500 mm				
4	T20314	SPRING	2					
5	R504813	SELF-LOCKING SCREW	3	LGTH= 59MM				
6	R123161	SUPPORT	3					
7	RE31973	ROCKER ARM	6	(ORDER RE508317 AND R515095)				
8	T20310	PUSH ROD	6	LGTH= 234MM, (ORDER R515095 AND RE508317)				
9	T20073	CAM FOLLOWER	6					
10	RE502875	KIT	AR	ASSY, INCL KEYS 1, 2, 5, 6, (ORDER RE519735 AND (6)				
				R515095)				

John Deere > Turf And Utility >TRACTOR >5510 - TRACTOR >5310, 5410, 5510 Tractors (Europe Edition) >20 ENGINE 3029DAT50 & 3029TAT50-DD16145 - DD16145 >ST116743 - ROCKER ARM / SHAFT / TAPPET / PUSH ROD



Thank you so much for reading. Please click the "Buy Now!" button below to download the complete manual.



After you pay.

You can download the most perfect and complete manual in the world immediately.

Our support email:

ebooklibonline@outlook.com