35 Series 1 Farm Loader 1010 Utility, Single Row-Crop, and Row-crop Utility Tractors





OPERATORS MANUAL

35 Series 1 Farm Loader 1010 Utility, Single Row-Crop, and Row-crop Utility Tractors

OMC14081C (01FEB62) English

OMC14081C (01FEB62)

LITHO IN U.S.A. ENGLISH





to the purchaser


This manual covers the operation, service, and lubrication instructions for the John Deere 35 Farm Loader, "Series 1," for 1010 Utility, Single Row-Crop, and Row-Crop Utility Tractors.

This loader has been designed to give many years of satisfactory service. The successful operation and long life of the loader depends of course on proper operation and the care given it. The first recommendation is that you read this manual carefully and follow the instructions. By so doing you may save much time and expense in the field. If additional information is needed, see your John Deere dealer.

Lubrication is very important. Refer to the Lubrication Chart.

When in need of parts see your John Deere dealer. He is equipped to provide genuine John Deere parts and service.

Right-hand and left-hand reference is determined by standing at



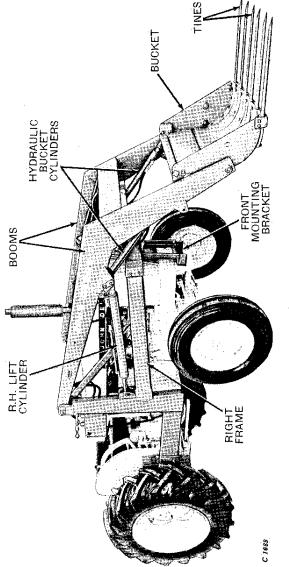
the rear of the tractor-loader combination and facing the forward direction of travel.

Before you forget, fill in the information below.

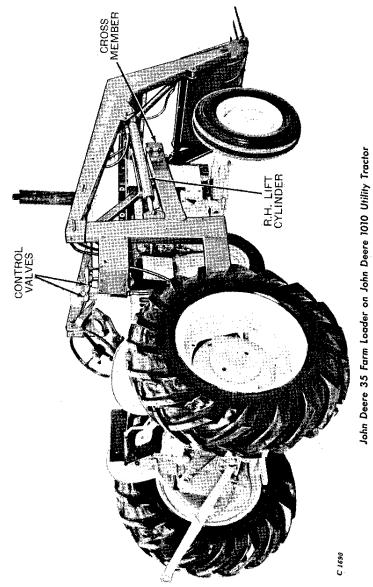
JOHN DEERE 35 FARM LOADER "Series 1"



																			Page			
INDENTIFICATION VIEWS .				•	٠		•	٠	۰		•	o		•	•	•		•	• •	•	٥	2-3
SPECIFICATIONS		٠													•	•						4
OPERATION						, ,						,					•	•				5-20
Controls																						5-6
Tractor Operation																						6
Loader Operation																						7
Attaching Loader																						8-13
Detaching Loader																						13-18
Checking Couplers																						18
Safety Suggestions																						19
EXTRA EQUIPMENT							•	ø			•		•		•	•		•	. ,			19-22
LUBRICATION		•.			•		•				•					•					•	23
SERVICE																						24-27
Installing Remote-Control	led	H	yd	lra	au	lio	3 4	Αt	ta	c	hr	n	er	ìt								24-25
Cylinders									4													26
Adding Oil to Tractor Hy																						27
TROUBLE SHOOTING																						28-29



John Deere 35 Farm Loader with Hydraulically-controlled 6. Tine Bucket on John Deere 1010 Utility Tractor



Thank you so much for reading. Please click the "Buy Now!" button below to download the complete manual.



After you pay.

You can download the most perfect and complete manual in the world immediately.

Our support email: ebooklibonline@outlook.com